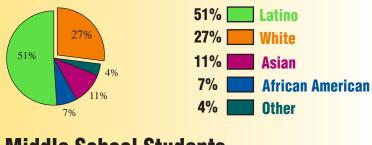
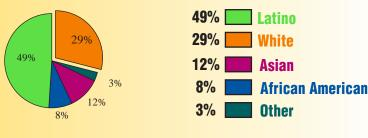
CALIFORNIA EDUCATIONAL OPPORTUNITY REPORT California Latino Students and Their Schools

Latino Student Demographics

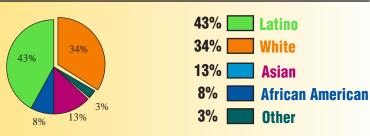
Elementary School Students



Middle School Students



High School Students



Latino Student Demographics

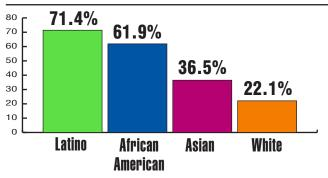
- 50.8% of Elementary School Students are Latina/o.
- 48.9% of Middle School Students are Latina/o.
- 42.5% of High School Students are Latina/o.
- 71.4% of Latino students attend schools in which the majority of students are eligible for free and reduced price meals.
- 47.9% of Latino students attend schools in which 1/3 or more of students are English Language Learners.
- 42.2% of Latino students attend Program Improvement (PI) schools.
- 32.4% of Latino students attend high schools designated overcrowded by the state.

The educational opportunities of California students are correlated to their race and ethnicity. This fact sheet provides a glimpse at some key demographics regarding California's Latino students. Other fact sheets provide similar data for California's African American, Asian, and white students.



We encourage the reader to read these fact sheets in conjunction with the California Educational Opportunity Report.

Percentage of California Students Attending Schools where Majority are Eligible for Free and Reduced Price Meals

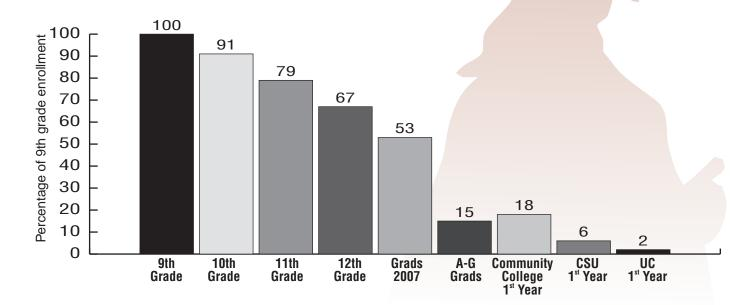


CALIFORNIA EDUCATIONAL OPPORTUNITY REPORT California Latino Students and Their Schools

Latino Student California School Enrollment

- Schools with qualified teacher shortages enroll 5.1% of all Latino students.
- Schools with college preparatory course shortages enroll 66.5% of all Latino high school students.

California Latino Students Class of 2007: Pathway to College



Produced by UCLA/IDEA and UC/ACCORD

The chart above shows the progress of California's Latino students in the Class of 2007. All of the bars represent a percentage of the 9th graders enrolled in fall 2003. The 10th, 11th, and 12th Grade bars show that the size of the class shrinks each year. Grads 2007 and A-G Grads show how many Latino students graduated and how many passed the A-G courses required for admission to a California State University or University of California campus. The final three bars show what proportion of the Latino 9th graders enrolled in a California Community College, California State University, or University of California campus in fall 2007.

To access the California Educational Opportunity Report online, please visit: htpp://www.edopp.org

> UCLA/IDEA and UC/ACCORD 1041 Moore Hall, Box 951521, Los Angeles, CA 90095 phone: (310) 206-8725 fax: (310)206-8770 email: idea@ucla.edu



